# -chargepoin-

## CT4000 Level 2 Commercial Charging Station

Specifications and Ordering Information

### **Ordering Information**

Specify model number followed by the applicable code(s). The order code sequence is: **Model-Options**. **Software**, **Services** and **Misc** are ordered as separate line items.

### Hardware

Descriptio	on	Order Code
Model	1830 mm (6 ft) Single Port Bollard Mount 1830 mm (6 ft) Dual Port Bollard Mount	CT4011-GW1 CT4021-GW1
	1830 mm (6 ft) Single Port Wall Mount 1830 mm (6 ft) Dual Port Wall Mount	CT4013-GW1 CT4023-GW1
	2440 mm (8 ft) Dual Port Bollard Mount 2440 mm (8 ft) Dual Port Wall Mount	CT4025-GW1 CT4027-GW1
Included	Integral Modem - North America	-GW1
Misc	Power Management Kit Bollard Concrete Mounting Kit	CT4000-PMGMT CT4001-CCM

Note: All CT4000 stations include Intergral Modem -GW1.

### **Software & Services**

Description	Order Code
ChargePoint Commercial Service Plan	CPCLD-COMMERCIAL-n*
ChargePoint Enterprise Plan	CPCLD-ENTERPRISE-n*
ChargePoint Assure	CT4000-ASSUREn*
Station Activation and Configuration	CPSUPPORT-ACTIVE
ChargePoint Station Installation and Validation	CT4000-INSTALLVALID

Note: All CT4000 stations require a network service plan per port.

\*Substitute *n* for desired years (1, 2, 3, 4, or 5 years).

#### **Order Code Examples**

If ordering this	the order code is
1830 mm (6 ft) Dual Port Bollard Networked Station with Concrete Mounting Kit	CT4021-GW1 CT4001-CCM
ChargePoint Commercial Service Plan, 3 Year Subscription	CPCLD-COMMERCIAL-5
ChargePoint Station Installation and Validation	CT4000-INSTALLVALID
3 Years of Assure Coverage	CT4000-ASSURE5
1830 mm (6 ft) Single Port Wall Mount Networked Station	CT4013-GW1 CPCLD-COMMERCIAL-5
ChargePoint Commercial Service Plan, 5 Year Subscription	CT4000-ASSURE5
5 Years of Assure Coverage	CPSUPPORT-ACTIVE
Station Activation and Configuration	

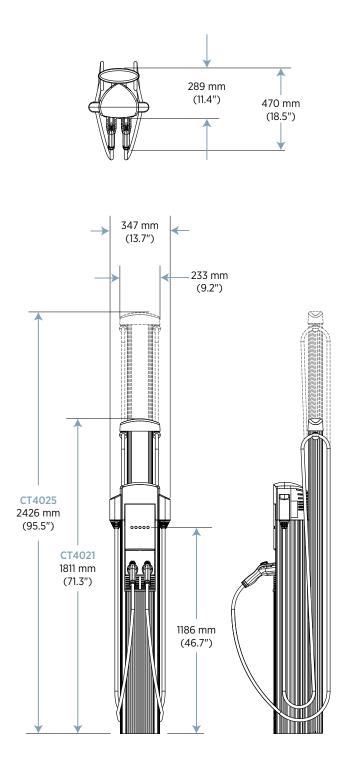


CT4021

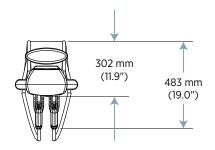


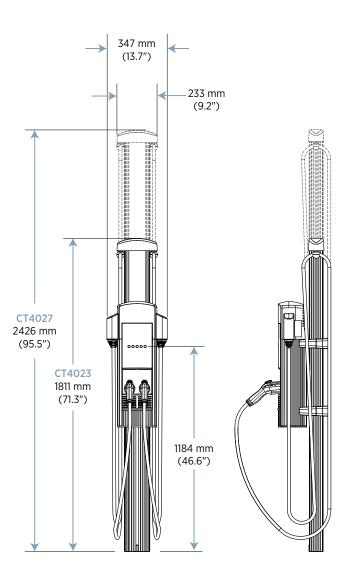
The First ENERGY STAR<sup>®</sup> Certified EV Charger

### CT4021 1830 mm (6') CT4025 2440 mm (8') Bollard



### CT4023 1830 mm (6') CT4027 2440 mm (8') Wall Mount





## -chargepoin+.

## **CT4000 Family Specifications**

	Single Port (AC Voltage 208/240V AC)		Dual Port (AC Voltage 208/240V AC)			
Electrical Input	Input Current	Input Power Connection	Required Service Panel Breaker	input Current	Input Power Connection	Required Service Panel Breaker
Standard	30A	One 40A branch circuit	40A dual pole (non-GFCI type)	30A x 2	Two independent 40A branch circuits	40A dual pole (non-GFCI type) x 2
Standard Power Share	n/a	n/a	n/a	32A	One 40A branch circuit	40A dual pole (non-GFCI type)
Power Select 24A	24A	One 30A branch circuit	30A dual pole (non-GFCI type)	24A x 2	Two independent 30A branch circuits	30A dual pole (non-GFCI type) x 2
Power Select 24A Power Share	n/a	n/a	n/a	24A	One 30A branch circuit	30A dual pole (non-GFCI type)
Power Select 16A	16A	One 20A branch circuit	20A dual pole (non-GFCI type)	16A x 2	Two independent 20A branch circuits	20A dual pole (non-GFCI type) x 2
Power Select 16A Power Share	n/a	n/a	n/a	16A	One 20A branch circuit	20A dual pole (non-GFCI type)
Service Panel GFCI	Do not provide external GFCI as it may conflict with internal GFCI (CCID)					
Wiring - Standard	3-wire (L1, L2, Earth)		5-wire (L1, L1, L2, L2, Earth)			
Wiring - Power Share	n/a		3-wire (L1, L2, Earth)			
Station Power	8 W typical (standby), 15 W maximum (operation)					

### **Electrical Output**

Standard	7.2 kW (240V AC @ 30A)	7.2 kW (240V AC @ 30A) x 2
Standard Power Share	n/a	7.2 kW (240V AC @ 30A) x 1 or 3.8 kW (240V AC @ 16A) x 2
Power Select 24A	5.8 kW (240V AC @ 24A)	5.8 kW (240V AC @ 24A) x 2
Power Select 24A Power Share	n/a	5.8 kW (240V AC @ 24A) x 1 or 2.9 kW (240V AC @ 12A) x 2
Power Select 16A	3.8 kW (240V AC @ 16A)	3.8 kW (240V AC @ 16A) x 2
Power Select 24A Power Share	n/a	3.8 kW (240V AC @ 16A) x 1 or 1.9 kW (240V AC @ 8A) x 2

### **Functional Interfaces**

Connector(s) Type	SAE J1772™	SAE J1772™ x 2
Cable Length - 1830 mm (6 ft) Cable Management	5.5 m (18 ft)	5.5 m (18 ft) x 2
Cable Length - 2440 mm (8 ft) Cable Management	n/a	7 m (23 ft)
Overhead Cable Management System	Yes	
LCD Display	145 mm (5.7 in) full color, 640 x 480, 30 fps full motion video, active matrix, UV protected	
Card Reader	ISO 15693, ISO 14443, NFC	
Locking Holster	Yes	Yes x 2

### **Safety and Connectivity Features**

Ground Fault Detection	20 mA CCID with auto retry		
Open Safety Ground Detection	Continuously monitors presence of safety (green wire) ground connection		
Plug-Out Detection	Power terminated per SAE J1772 <sup>™</sup> specifications		
Power Measurement Accuracy	+/- 2% from 2% to full scale (30A)		
Power Report/Store Interval	15 minute, aligned to hour		
Local Area Network	2.4 GHz WiFi (802.11 b/g/n)		
Wide Area Network	LTE Category 4		

### **Safety and Operational Ratings**

Enclosure Rating	Type 3R per UL 50E		
Safety Compliance	UL listed and cUL certified; complies with UL 2594, UL 2231-1, UL 2231-2, and NEC Article 625		
Surge Protection	6 kV @ 3,000A. In geographic areas subject to frequent thunder storms, supplemental surge protection at the service panel is recommended.		
EMC Compliance	FCC Part 15 Class A		
Operating Temperature	-40°C to 50°C (-40°F to 122°F)		
Storage Temperature	-40°C to 60°C (-40°F to 140°F)		
Non-Operating Temperature	-40°C to 60°C (-40°F to 140°F)		
Operating Humidity	Up to 85% @ 50°C (122°F) non-condensing		
Non-Operating Humidity	Up to 95% @ 50°C (122°F) non-condensing		
Terminal Block Temperature Rating	105°C (221°F)		
Network	All stations include integral LTE modem and will be automatically configured to operate as gateway or non-gateway as needed		

ChargePoint, Inc. reserves the right to alter product offerings and specifications at any time without notice, and is not responsible for typographical or graphical errors that may appear in this document.

### **Contact Us**

- ℕ Visit <u>chargepoint.com</u>
- Call +1.408.705.1992
- @ Email <u>sales@chargepoint.com</u>

## -chargepoin+.

#### ChargePoint, Inc. 240 East Hacienda Avenue Campbell, CA 95008-6617 USA

+1.408.841.4500 or +1.877.370.3802 US and Canada toll-free

chargepoint.com

Copyright © 2019 ChargePoint, Inc. All rights reserved. CHARGEPOINT is a U.S. registered trademark/service mark, and an EU registered logo mark of ChargePoint, Inc. All other products or services mentioned are the trademarks, service marks, registered trademarks or registered service marks of their respective owners. DS-CT4000-07. March 2019. PN 73-001020-03-1.



